

Corporate Announcement

November 16, 2017

Subject: Disclosure under Regulation 30 of the SEBI (Listing Obligations and Disclosure Requirements) Regulations, 2015

Dear Sirs,

Pursuant to the above-mentioned Regulation, we wish to inform you that the Company participated in the following meeting:

Date	Organised by	Type of Meeting	Location
November 15, 2017	Credit Lyonnais Securities Asia (CLSA)	Investor Group Meeting	Mumbai

A copy of the investor presentation is attached hereto, and is placed on the Company's website.

We request you to kindly take the same on record.

Thanking you,

Yours faithfully,

For Indiabulls Ventures Limited

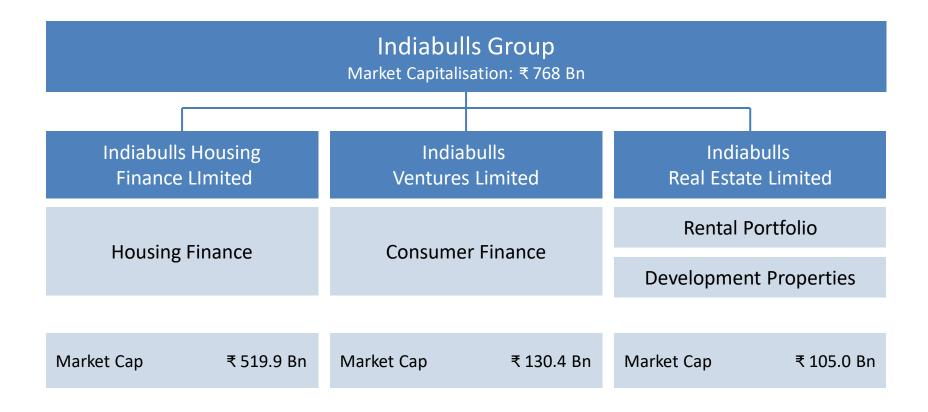
Encl: as above



Indiabulls Group

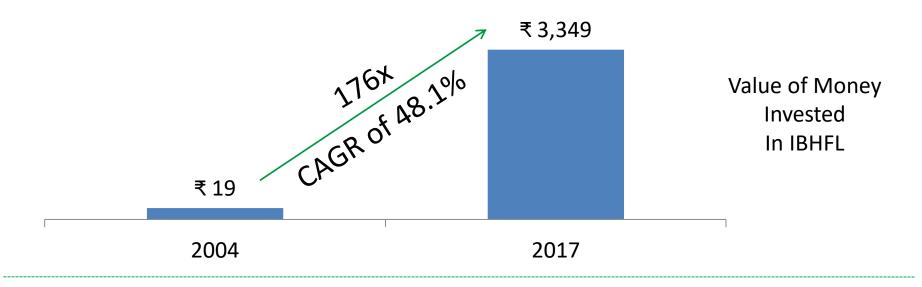
Indiabulls Group Companies











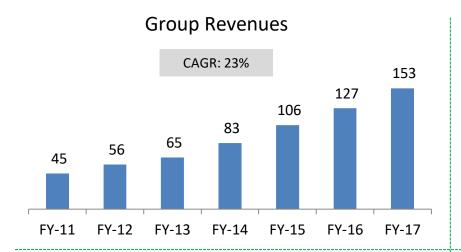
The 13-year CAGR for NIFTY is 11.8% and 12-year CAGR for Bank Nifty is 16.7%

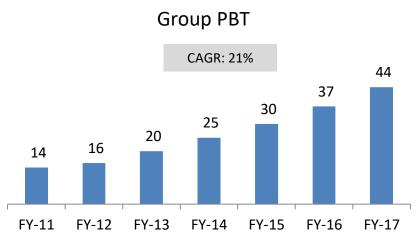
Minority shareholders since IPO have subsequently received shares in all group companies in same proportion as promoters through the following:

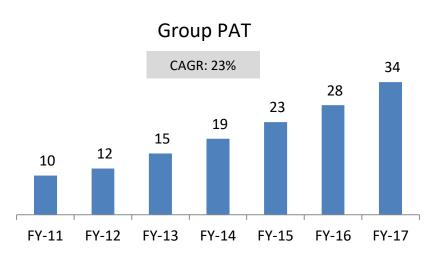
Year	Action	Result
2004	Listing of the brokerage business	
2006	Demerger of Indiabulls Real Estate Ltd.	1 share of IBREL for 1 share of IBFSL
2007	Demerger of Indiabulls Ventures Ltd. [erstwhile Indiabulls Securities Ltd.]	1 share of IVL [ISL] for 1 share of IBFSL

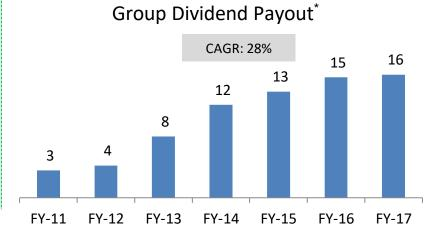


A Track Record of Steady Growth







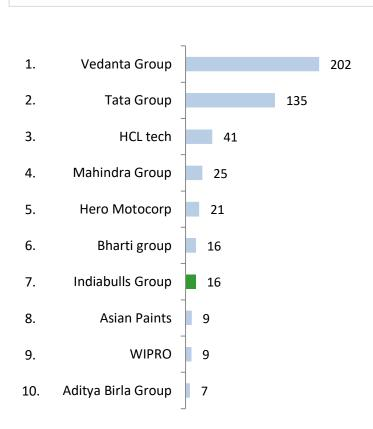


Indiabulls Group: Dividend Payments and Market Cap

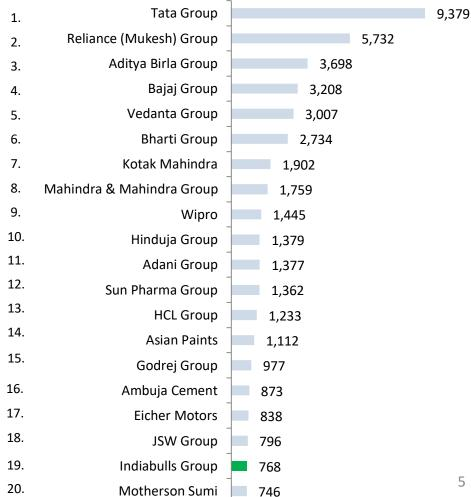


Over ₹83 Bn of dividend, excluding tax, paid back to shareholders till date

Top dividend paying listed Indian promoter owned group/companies for FY17



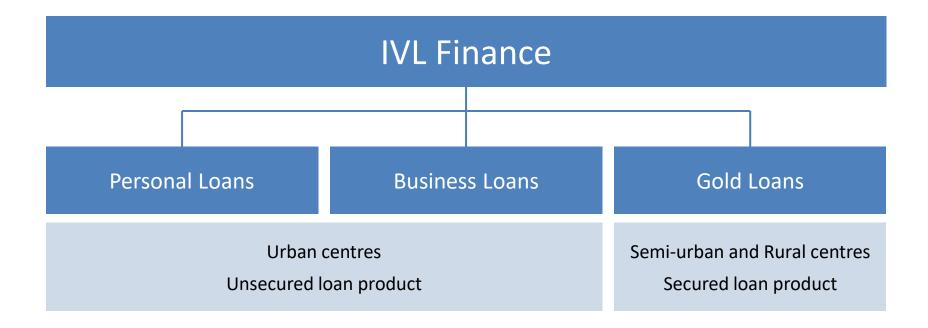
Market capitalization of listed Indian promoter owned group/companies







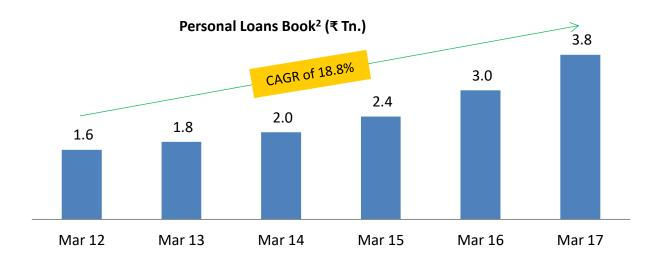




Indian Personal Loans Market



- Total Personal Loans book stood at ₹ 2.4 Tn.¹ at the end of Mar 17, growing at a CAGR of 18% for last 5 years
- Disbursals for FY17 was ₹ 1.35 Tn. which is 57% of the total outstanding book, indicative of the vast potential for growth in this segment¹
- Personal Loans Book² as per RBI data:



Average ticket size for personal loans is around ₹ 145,000¹

^{1.} Credit Information Bureau (India) Limited (CIBIL), a TransUnion company

^{2.} Includes Personal Loan and Other Consumer Loans

Indian SME Lending Market



- Indian MSME sector is a network of 51 Mn. enterprises contributing to 37.5% of India's GDP and providing employment to 117 Mn. people
- Viable credit demand is estimated at ₹ 10 Tn.¹
- Business loan book stood at ₹ 2.0 Tn.² at the end of Mar 17

^{1.} IFC Report

Indian Gold Loans Market



- India is the largest consumer of gold globally
- India possesses over 20,000 tonnes of gold worth more than \$ 800 Bn; gold loan penetration is only ~4%
- Drivers of Gold Loan business

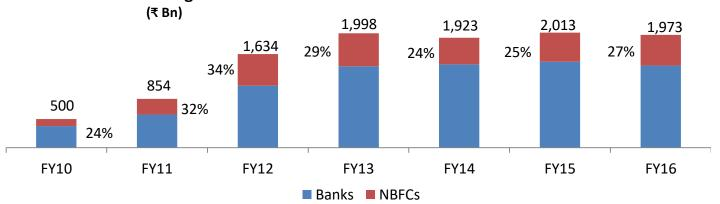
For consumers

- Idle gold can be monetised for productive use
- Prompt disbursement: fast turnaround time
- Minimal documentation: further eased by Aadhar
- Flexible repayment options

For lenders

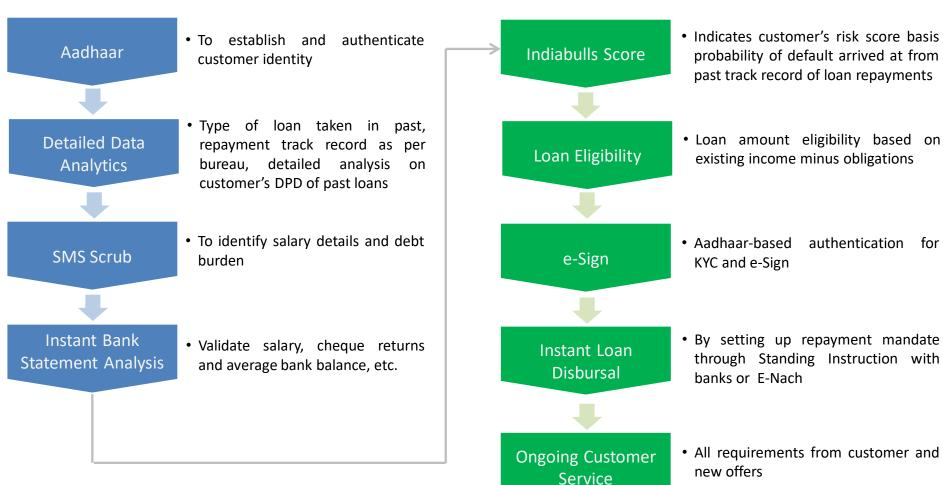
- Collateral in possession of lender
- No liquidity risks
- No asset-liability mismatch: loans are of 3 to 6 months
- Low NPAs















Introducing new brand for the app under Indiabulls umbrella



 'Dhani' means 'Wealthy' – The word 'Dhani' is derived from Sanskrit and has the same meaning across all Indian languages






Application & Document Completion

Aadhaar Based
Verification and KYC

Sanction

Disbursal



Please enter your Aadhaar card number to begin your loan process.
OTP will be sent on the registered mobile number.

7246 XXXX XX16

Enter your 12 digit Aadhaar number

Next

By choosing to verify, you agree to our Terms & Conditions.

If your mobile number is not registered with Aadhaar, click here

Don't have an Aadhaar number? Click here

Your loan has been sanctioned!

Your loan reference number is 300089101

Loan amount: ₹50,000

EMI: ₹1,293

Charges will be deducted from the final disbursement amount. ()

Congratulations!

100%

of your loan amount is credited in your bank account 5252XXXXX6774

Loan agreement has been emailed to your registered email ID

Test@test.com

Back to Home

Simple and easy to use interface

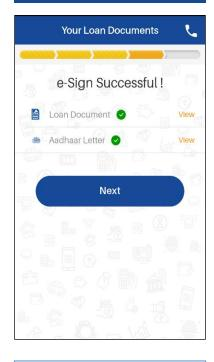
Verification through government approved Aadhaar Instant credit decisioning based on detailed data analytics

Disbursement to customer's bank account

Seamless and Simple Electronic Documents Indiabuls



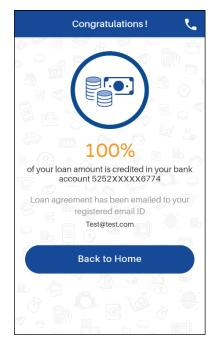
E-sign




Mandate Registration and **Automatic Debit**



Instant Credit in Bank Account



Customer Service



Single e-signature for multiple uploaded documents

Replaces multiple signatures on physical forms

Loan agreement e-signed

EMIs directly debited from customer's bank account through standing instructions or NACH mandate

Loan amount instantly transferred to the customer's account

No necessity to visit the branch

Service to existing customers provided through the Mobile App

EMI details readily available in the App

Eminent and Experienced Board of Directors Indiabuls

Board of Directors with pre-eminence and experience in diverse fields

Mr. Sameer Gehlaut : Non-Executive Chairman

Mr. Gagan Banga : Non-Executive Director

Mr. Divyesh Shah
 Executive Director and CEO

Mr. Pinank Shah
 Executive Director and CEO, IVL Finance Ltd.

Mrs. Vijayalakshmi Iyer : Ex-Member of IRDAI

Mr. Shyam Lal Bansal
 Ex-Chairman & Managing Director of Oriental Bank of Commerce

Mr. Alok Kumar Misra : Ex-Chairman & Managing Director of Bank of India

Retd. Brig. Labh Singh Sitara : Honoured with the Dhyan Chand Award by the President of India



Major Reforms Related to Real Estate sector



Regulatory Act (RERA)

Speedy settlement of disputes

Boost foreign/domestic investment due to improvement in transparency

GST

Single, unified market with tax transparency and predictability, promoting ease of doing business and improving supply chain efficiency

REIT

Tax benefit and clarity of regulations to lead to increased investor interest

Housing for All by 2022

Increased investment outlays

Increased transparency to boost foreign/domestic investment

Liberalised FDI rules

Liberalised FDI policy has helped boost fund flow


India has attracted a record US\$ 5.7 Bn of FDI inflows in real estate, besides receiving US\$ 32 Bn in PE funding

Demonetisation

Increased participation likely to be seen from institutional players, as the operating environment becomes more transparent

Indiabulls Real Estate Portfolios





Rental Properties



Property	Leasable Area (Mn. sq.ft.)	Projected Annuity Revenue in FY 20-21 (₹ Bn)
Completed Properties		
Indiabulls Finance Centre & One Indiabulls Centre, Mumbai	3.3	6.9
One Indiabulls Park, Chennai	1.9	0.9
Total	5.2	7.8
Properties under construction & in Planning/Approval Process		
Indiabulls Finance Centre, Mumbai	0.79	1.6
Worli, Mumbai	0.80	2.6
Sector 104, Gurgaon	0.40	0.4
Sector 106, Gurgaon	1.16	1.2
Sector 18, Udyog Vihar, Gurgaon	0.50	0.6
Total	3.65	6.4
Grand Total	8.85	14.2

The above calculations are on the basis of 91% occupancy. Our completed properties have 91% occupancy as on date.

Rental Properties - Operational



One Indiabulls Centre, Mumbai













Indiabulls Finance Centre, Mumbai













One Indiabulls Park, Chennai













Development Properties



Project	Location	Area (Mn. sq. ft.)	Gross Development Value (GDV) (₹ Bn)	% Area Sold	Pending Collections from Area Sold (₹ Bn)	Pending Construction Cost (₹ Bn)	Net Surplus (₹ Bn)	Handover Expected in Next 4 to 5 Quarters
Blu Estate & Club, Worli	Mumbai	1.36	58.3	99.3%	27.1	5.3	22.3	✓
Indiabulls Greens, Panvel	Mumbai	8.73	43.9	86.9%	17.7	9.4	16.8	Handover Started
Indiabulls Golf City, Savroli	Mumbai	5.39	32.4	28.2%	6.4	10.4	19.1	✓
Centrum Park, Gurgaon	NCR	2.16	9.1	80.1%	0.7	0.2	3.0	Handover Started
Enigma, Gurgaon	NCR	1.76	11.2	90.9%	1.3	0.2	2.4	✓
Indiabulls Greens, Chennai	Chennai	2.07	8.2	59.4%	0.9	0.7	3.8	Handover Started
Indiabulls City, Sonepat	NCR	1.76	2.5	51.7%	0.2	0.1	1.5	Handover Started
One Indiabulls, Gurgaon	NCR	4.68	37.4	0.0%	-	12.7	24.8	
One Indiabulls, Vadodara	Vadodara	0.23	0.8	13.0%	0.1	0.1	0.6	✓
Indiabulls One 09	Gurgaon	1.10	8.7	21.8%	1.3	2.9	5.3	
Mega Mall, Jodhpur	Jodhpur	0.65	3.6	32.3%	0.5	0.9	2.2	✓
Indiabulls Seirra, Vizag	Vizag	0.84	2.7	81.0%	1.2	1.3	0.5	
One Indiabulls Thane	Mumbai	1.40	16.2	19.3%	2.4	4.9	11.1	
Sky Forest	Mumbai	1.63	38.4	65.6%	5.8	6.6	14.0	
Hanover Bond, Mayfair*	London	0.14	50.9	9.9%	3.1	14.6	36.3	
Total		33.91	324.2		68.6	70.2	163.6	

⁻ Net Surplus = Pending Collections from Area Sold + Value of Unsold Inventory – Pending Construction Cost

^{- *} Exchange rate considered £1 = ₹87.7

Development Properties





Blu Estate & Club, Mumbai



Blu Estate & Club, Mumbai



Sky Forest, Mumbai



Greens, Panvel



Golf City, Savroli



Centrum Park, Gurgaon



Enigma, Gurgaon



Greens, Chennai



Mega Mall, Jodhpur





Rental Properties

Net Worth (₹ Bn)	25.0
Gross Debt (₹ Bn)	44.4
Net Debt (₹ Bn)	41.2
Annuity Revenue for H1 FY18 (₹ Bn)	3.5
Annualised Annuity Revenue for FY18 (₹ Bn) *	6.9

^{*} Annuity Revenue from completed properties based on existing agreements on leased area.

Development Properties

Net Worth (₹ Bn)	33.2
Gross Debt (₹ Bn)	61.8
Net Debt (₹ Bn)	43.4
PAT for H1 FY18 [#] (₹ Bn)	3.3
Annualized RoE [#]	19.8%
Net Surplus from Ongoing Projects (₹ Bn)	163.6

[#] Development Properties RoE is calculated after deducting PAT of Investment Properties





Indian Home Loans Market

Indian Housing Landscape





Tax incentives/subsidies for buyers/developers

Improved affordability

Rising disposable incomes and low interest rates

Urbanization

Urbanization to rise to 40% of population by 2030 from the present 31%

Regulator

RERA to bring greater transparency and discipline

Government Push

Housing for All, PMAY, etc.

Easier Access to Credit

Infrastructure status to housing; RBI, SEBI, IRDA eased exposure norms to mortgage financiers and affordable housing construction

Favourable Demographics

66% of India's population is below 35 years of age: large demand for housing

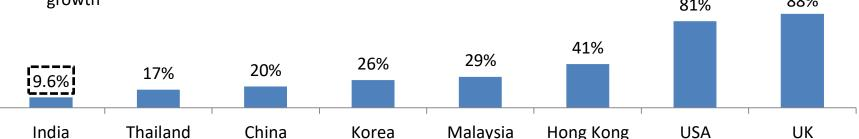
Households

Shift towards nuclear families

DEMAND FOR HOUSING

Effective mortgage rates in India are now the lowest in the world

Low mortgage penetration compared to advanced and emerging economies implies huge opportunity for growth



^{*} Source: World Bank

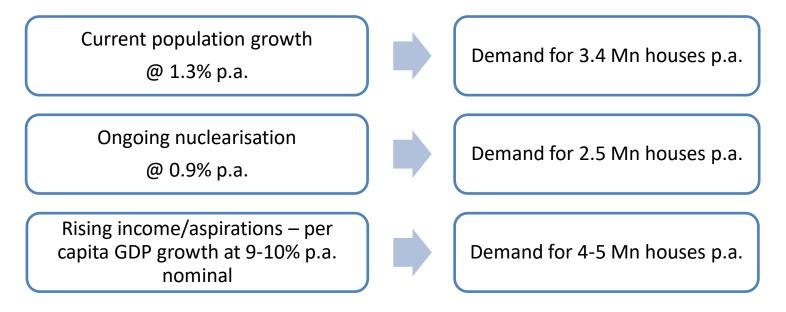
Source: Ministry of Statistics and Programme Implementation

[^] Source: RERA Act

Housing Demand in India



- Estimated housing shortage: ~ 40 Mn houses (urban & rural)
- Drivers of incremental demand:



- Total incremental demand for houses over 10 Mn p.a.
- Total opportunity over the next 7 years expected to be ~70 Mn houses

Housing: From Social Objective to Centrepiece Economic Policy



Opportunity to propel rural and urban economic activity and revive the capex cycle

- Housing sector: 4th largest employment provider in India*: employment for both semi-skilled and unskilled labour
- Real estate construction has a large multiplier effect on the economy with linkages to many sectors
- Housing sector accounts for ~5% of GDP

Coordinated policy measures aimed at all sections of the housing market

Home Buyers

- Incentives from PMAY subsidy and tax deductions
- Home loan rates in affordable housing at 0.30%
- RERA in place: transparency and delivery visibility to buyers
- 90% of government run pension fund EPFO can be withdrawn for house purchase

Real Estate Developers

- 100% tax exemption on affordable housing construction for developers
- Faster building permissions
- RERA in place: transparency and delivery visibility to buyers

Housing Finance Companies

- Infrastructure status for affordable housing, enabling easier institutional credit
- RBI, SEBI and IRDA have coordinated policies to ease access to funding
- Reduction in risk weights and easing of LTV caps

PMAY and Tax Incentives for Mid-Income Affordable Housing



Illustration for Indiabulls Housing's average Home Loan

- House value : ₹ 3,500,000

- Home loan amount : ₹ 2,400,000 (Loan to value of 70%)

PMAY subsidy : ₹ 230,156
 Net loan amount : ₹ 2,169,844

	Opening Loan	Interest Payment	Principal Repayment	
Years	Principal	(@ 8.35%)	(pre-payment up till ₹ 150,000 p.a. to maximise tax benefit)	Tax Saved*
1	2,169,844	179,524	150,000	101,823
2	2,019,844	166,509	150,000	97,801
3	1,869,844	153,493	150,000	93,779
4	1,719,844	140,477	150,000	89,758
5	1,569,844	127,462	150,000	85,736
6	1,419,844	114,446	150,000	81,714
7	1,269,844	101,431	150,000	77,692
8	1,119,844	88,415	150,000	73,670
9	969,844	75,399	150,000	69,648
10	819,844	62,384	161,115	65,627
11	658,729	48,403	175,096	61,307
12	483,633	33,210	190,289	56,612
13	293,344	16,699	206,800	51,510
14	86,544	1,748	86,544	27,282
Total		1,309,600	2,169,844	1,033,959

Net Amount Paid
(Net of Tax Savings)
227,701
218,708
209,714
200,720
191,726
182,732
173,738
164,745
155,751
157,873
162,192
166,887
171,989
61,010
2,445,486

effective Interest Rate on Home Loan 0.30% p.a.

^{*} Tax saved = 30.90% of [interest paid up to ₹ 250,000 + principal paid up to ₹ 150,000]

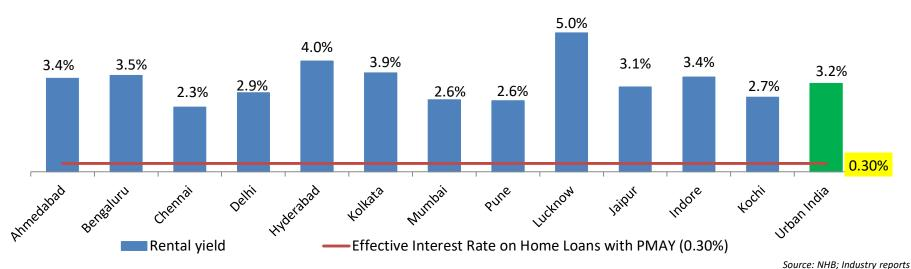
Interest subsidy benefit under PMAY scheme extended by 15 months up till March 2019

EMI Smaller than Rent Cheque:

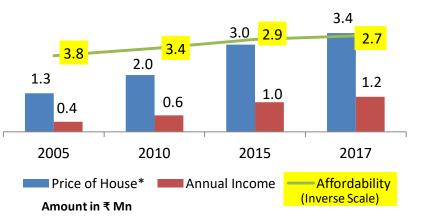
PMAY and Tax Incentive for Mid-Income Affordable Housing



Rental Yield v/s Home Loan Cost



Increasing Affordability



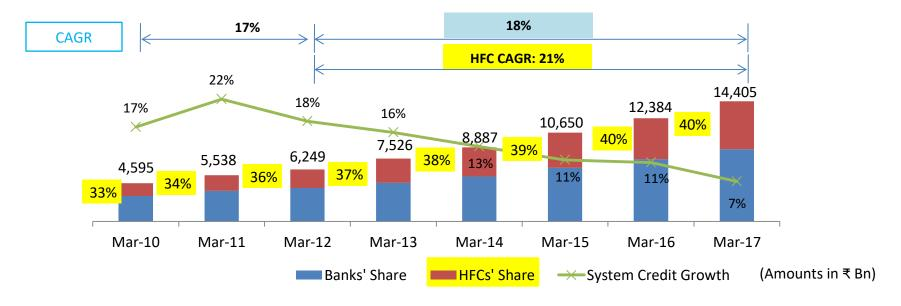
 Owning a home costs only 30 bps against a 320 bps cost for renting the same home

Affordability is defined as "Price of House" divided by the "Annual Income" * Source: NHB; Industry reports

Mortgage Market Growth: HFCs Stealing a March



Growing HFC Market Share in a Steadily Expanding Home Loans Market



- HFCs continue to outpace banks in housing credit, growing between 15% and 30% vs. 11% for banks
- According to NHB data, disbursals of sub ₹ 2.5 Mn home loans grew by 33% in FY17 driving growth in overall home loan disbursals by 23%. Disbursals of sub ₹ 2.5 Mn home loans now form 76% of all home loan disbursals

Source: ICRA Report



Financial and Operational Highlights





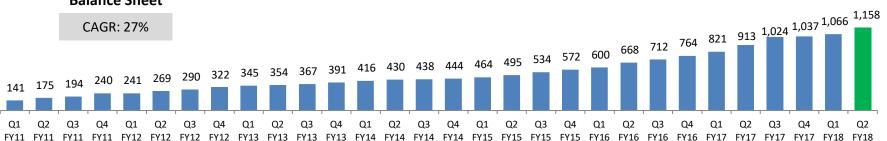
Key Financial Highlights

	H1 FY 17-18	FY17	FY16
Balance Sheet (₹ Bn)	1,157.53	1,037.05	764.36
Loan Assets (₹ Bn)	1,002.57	913.01	686.83
NII (₹ Bn)	27.13	47.68	37.94
PAT (₹ Bn)	16.49	29.06	23.45
EPS (₹)	38.87	68.80	59.84
GNPA	0.78%	0.85%	0.84%
NNPA	0.31%	0.36%	0.35%

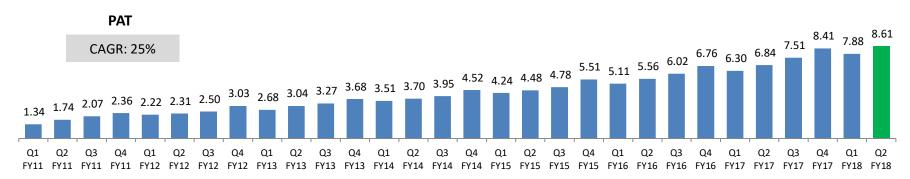
Consistent Track Record





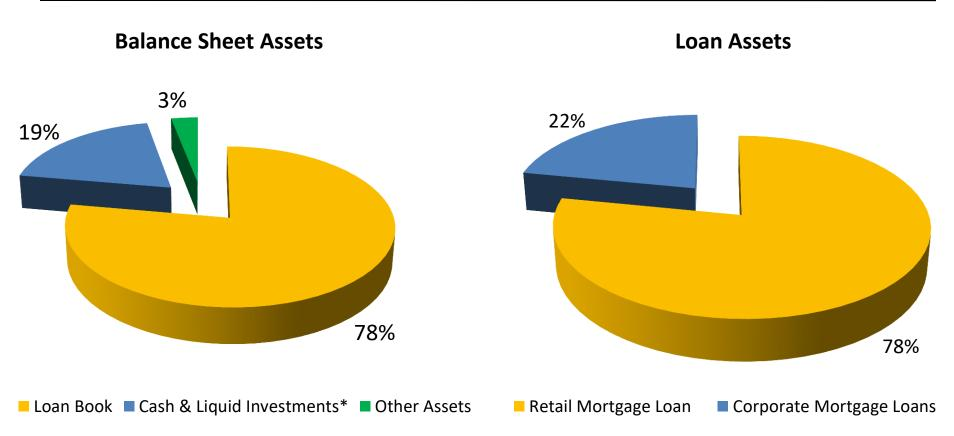








Balance Sheet Assets and Loan Assets

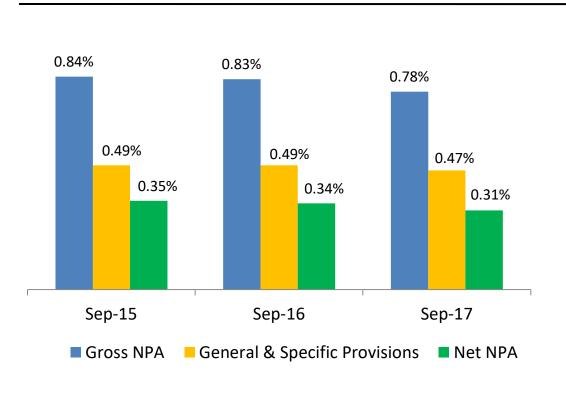


 Home loans, which form the majority of incremental disbursals, are disbursed at an average ticket size of ₹ 2.4 Mn; average LTV of 72% (at origination)

^{*}Cash, Cash Equivalents and Investments in Liquid Debt Instruments

Asset Quality





(in ₹ Bn)
7.82
12.24
4.71
7.53
7.70
ver
4.54

(as % of Total Loan Assets)

Gross NDA at 0.78% and Not NDA at

- NPAs have dropped to their lowest level in 20 quarters with Gross NPA at 0.78% and Net NPA at 0.31% driven by increasing share of low-risk home loans
- Standard Asset Provision and Counter-cyclical Provisions are over and above General and Specific Provision pool and are not netted off against Gross NPAs in calculation of Net NPAs
- Standard asset provisioning rates are 0.4% for housing loans and 1.0% for non-housing loans

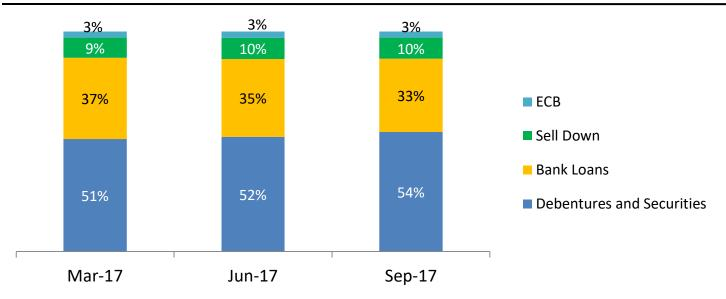
dpd: days past due



Liabilities Profile

Change in Funding Mix





Total Fu	Total Funding (₹ Bn)		Net Incremental	Contribution to Incremental	
	Sep 17	Mar 17	in 6 Months	Borrowings in last 6 Months	
Bank Loans	353.2	346.6	6.6	5.0%	
Debentures and Securities	585.8	480.5	105.3	80.2%	
ECB	29.4	25.9	3.5	2.6%	
Total Borrowing	968.4	853.0	115.4	87.8%	
Sell Down	102.9	86.9	16.0	12.2%	
Total	1,071.3	939.9	131.4	100.0%	

- 92% of incremental funding in H1 FY18 was from debentures and securities and loan sell downs
- ₹ 397.0 Bn of debenture and securities raised in 18 months since March 2016 is nearly twice that of ₹ 220 Bn raised in 36 months spanning FY 13-14 to FY 15-16; and is more than 4x of that raised in FY 2015-16





Board of Directors with pre-eminence and experience in diverse fields

Mr. Sameer Gehlaut : Executive Chairman

Mr. Gagan Banga : Vice Chairman, Managing Director and CEO

Dr. K.C. Chakrabarty : Former Deputy Governor, The Reserve Bank of India

Justice Gyan Sudha Misra : Retired Justice, Supreme Court of India

• Justice Bisheshwar Prasad Singh : Retired Justice, Supreme Court of India

Mrs. Manjari Kacker : Former member of CBDT (Central Board of Direct Taxes)

Brig. Labh Singh Sitara : Honoured with the Dhyan Chand Award by the President of India

• Mr. Samsher Singh Ahlawat : 20 years of banking experience in senior management positions

Mr. Prem Prakash Mirdha : Business background with expertise in SME sector

Mr. Ashwini Kumar Hooda : Deputy Managing Director

Mr. Ajit Kumar Mittal : Executive Director, Ex-Reserve Bank of India

Mr. Sachin Chaudhary : Chief Operating Officer





	Long Term Rating	Short Term Rating
ICRA(A Moody's Investor Service Company)	AAA	A1+
CARE Ratings	AAA	A1+
Brickwork Ratings	AAA	
CRISIL (a Standard & Poor's Company)	AA+ [Outlook: Positive]	A1+



Thank You